


Sustaining Gains, Enabling Transformation: Infrastructure Development in the Philippine Socioeconomic Agenda

SECRETARY ARSENIO M. BALISACAN
National Economic and Development Authority

Dubai, UAE | September 12, 2023



Anchored on the Marcos Administration's 8-Point Socioeconomic Agenda, the Philippine Development Plan 2023-2028 lays out the strategies, policies, and legislative priorities aimed at sustaining high and inclusive growth.



STRONGLY-ROOTED, COMFORTABLE, AND SECURE LIFE (MATATAG, MAGINHAWA, AT PANATAG NA BUHAY)



ECONOMIC TRANSFORMATION FOR A PROSPEROUS, INCLUSIVE, AND RESILIENT SOCIETY

DEVELOP AND PROTECT CAPABILITIES OF INDIVIDUALS AND FAMILIES



TRANSFORM PRODUCTION SECTORS TO GENERATE MORE QUALITY JOBS AND COMPETITIVE PRODUCTS

REVITALIZE

INDUSTRY



PROMOTE HUMAN AND SOCIAL DEVELOPMENT

IMPROVE EDUCATION

LIVABLE COMMUNITIES

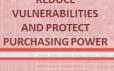
AND LIFELONG

BOOST HEALTH

LEARNING

ESTABLISH





ENSURE FOOD SECURITY AND PROPER NUTRITION STRENGTHEN SOCIAL PROTECTION





ACHIEVE SHARED LABOR MARKET GOVERNANCE



MODERNIZE **AGRICULTURE AND AGRI-BUSINESS**



REINVIGORATE **SERVICES**

PROMOTE TRADE AND INVESTMENTS

ADVANCE R&D, TECHNOLOGY, AND INNOVATION

ENHANCE INTER-INDUSTRY LINKAGES

PROMOTE COMPETITION AND IMPROVE REGULATORY EFFICIENCY



PRACTICE GOOD GOVERNANCE AND IMPROVE BUREAUCRATIC EFFICIENCY



ENSURE MACROECONOMIC STABILITY AND EXPAND INCLUSIVE AND INNOVATIVE FINANCE



ENSURE PEACE AND SECURITY, AND ENHANCE ADMINISTRATION OF JUSTICE



EXPAND AND UPGRADE INFRASTRUCTURE



ACCELERATE CLIMATE ACTION AND STRENGTHEN DISASTER RESILIENCE

Among the priorities in the PDP 2023-2028 is to address one of the most binding constraints to investment: infrastructure.



The Philippine government commits to sustain annual spending on infrastructure at 5% to 6% of GDP.

Medium-Term Infrastructure Program*							
Infrastructure	2022	2023	2024	2025	2026	2027	2028
Program*	Actual	Projections					
In PHP billions	1,278.5	1,292.7	1,352.3	1,467.5	1,607.8	1,907.2	2,298.1
In USD billions	22.8	23.1	24.1	26.2	28.7	34.1	41.0
As % of GDP	5.8	5.3	5.1	5.1	5.1	5.5	6.0

^{*}Projections pertain to disbursements from NG infrastructure, infrastructure subsidy/equity to GOCCs, and transfers to LGUs intended for infrastructure activities. Includes payables from current year's budget and prior years' obligations (DBCC - FY 2024 BESF).

PHP/USD Exchange Rate: 56.01 (average from Jan 1- Aug 31, 2023)

Source: 185th DBCC Meeting (9 June 2023) *Subject to updating

197 IFPs under the Marcos Administration's Build-Better-More Program amount to PHP 8.71 T (about USD 155.5 B).

INFRASTRUCTURE FLAGSHIP PROJECTS (IFPs) BY SECTOR

124 new projects have been added to the list of IFPs under the Marcos Administration.

	NO. OF PROJECTS				
SECTOR	PREVIOUS ADMINISTRATION	CURRENT ADMINISTRATION	TOTAL		
Physical Connectivity	50	71	121		
Water Resources	12	32	44		
Agriculture	0	15	15		
Health	4	2	6		
Digital Connectivity	4	1	5		
Power and Energy	1	0	1		
Other Infrastructure	2	3	5		
Total No. of Projects	73	124	197		

^{*}During the previous administration, projects under Agriculture were not considered as IFPs. PHP/USD Exchange Rate: 56.01 (average from Jan 1- Aug 31, 2023)

TOTAL NO. OF **PROJECTS Ongoing and Approved** 101 for Implementation For government approval **Ongoing project** preparation For pre-project 36 preparation

(as of August 2023)

We seek diverse funding sources for these 197 IFPs.

IFPs BY FUNDING SOURCE

Fund Source	Project Count (as of August 2023)	Percent Share by Count (in %)	Indicative Cost (in USD B)	Percent Share by Cost (in %)
ODA	78	39.59	81.8	52.60
*GAA	62	31.47	25.9	16.62
PPP	39	19.80	39.1	25.16
TBD	8	4.06	3.6	2.34
*PPP/STOA	5	2.54	1.6	1.05
*PPP/PTMRF	2	1.02	0.1	0.08
GAA/PPP	1	0.51	1.7	1.08
ODA/GAA	1	0.51	0.5	0.32
ODA/PPP	1	0.51	1.2	0.74
Grand Total	197	100.00	155.5	100.00

*GAA: General Appropriations Act

*STOA: Supplemental Toll Operation Agreement

***PTMRF**: Port Terminal Management Regulatory Framework

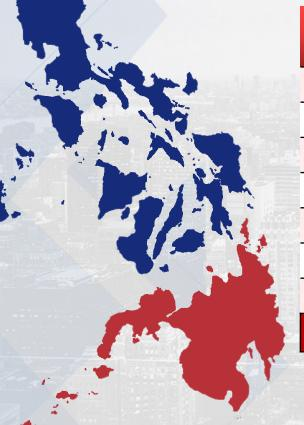
PHP/USD Exchange Rate: 56.01 (average from Jan 1- Aug 31, 2023)

Some figures may not add up due to rounding.

In particular, infrastructure development in the Mindanao region is a priority of the Marcos Administration.

Projects in the Mindanao Region

(Includes nationwide, interregional, and region-specific IFPs)



Sector	Project Count	Indicative Cost (in USD B)
Physical Connectivity	35	23.9
Digital Connectivity	5	1.7
Water Resources	20	6.8
Health	4	2.0
Power and Energy	1	0.2
Agriculture	13	11.1
Other Infrastructure	1	0.1
Grand Total	79	45.9

PHP/USD Exchange Rate: 56.01 (average from Jan 1- Aug 31, 2023)
*Project Count Values as of Aug. 23, 2023

Fund Source	Project Count	Indicative Cost (in USD B)
ODA	31	20.7
PPP	9	2.7
PPP/PTMRF*	1	0.1
GAA*	35	20.5
GAA/ODA	1	0.5
TBD	2	1.4
Grand Total	79	45.9

*GAA: General Appropriations Act

*PTMRF: Port Terminal Management Regulatory Framework

Public-Private Partnerships (PPPs) will be harnessed to finance these IFPs and other high-impact projects.

As of September 1, 2023

PHP/USD Exchange Rate:

56.01 (average from Jan 1- Aug 31, 2023)

180 =

104

PROJECTS UNDER IMPLEMENTATION¹

Total Estimate Project Cost:

PHP 2,639 Billion (USD 47.1 Billion)

Level	No.	PHP (B)	USD (B)
National	122	2,062	36.8
Local	58	577	10.3

¹This covers projects under implementation stage (operational, under construction, awarded). Does not include concluded and terminated projects.

PROJECTS IN THE PIPELINE

Total Estimate Project Cost:

PHP 2,521 Billion² (USD 45.0 Billion)

Level	No.	PHP (B)	USD (B)
National	93	2,410	43.0
Local	11	111	2.0

²Total estimated project cost **does not include** ongoing projects undergoing studies and with cost that are yet to be finalized.

Projects in the Pipeline (By Sector)

Sector	Total
Transport	52
Road	15
Property Development	13
Health	6
Information and Communications Technology	5
Water and Sanitation	4
Solid Waste Management	4
Agriculture and Food Security	3
Energy	1
Tourism	1
Total	104

Foreign direct investments in the energy sector will be pivotal to the country's socioeconomic transformation.

By 2030, the Philippines will require 35% renewable energy (RE) share in its power generation mix and 50% by 2040 under the Clean Energy Scenario of the Philippine Energy Plan 2020-2040. This requires a total investment amount of about PHP 5.8 trillion or USD 103.6 billion in RE power projects by 2040.



Opening up the Energy Sector to Investments

Amendments to the Implementing Rules and Regulations of the Renewable Energy Act of 2008, removing nationality restrictions on the exploration, development, and utilization of renewable energy resources such as solar, wind, biomass, ocean or tidal energy



Leveraging preferred investment areas under the 2022 Strategic Investment Priority Plan



Proposed amendments to the Electric Power Industry Reform Act to ensure lower power costs and 24/7 power supply in powergenerating provinces

The Philippines is open to business now more than ever.

Opportunities in Infrastructure



Opportunities in Growth Drivers



Why Choose the Philippines?

- ✓ Game-changing policy and regulatory reforms opening up numerous infrastructure sectors and growth drivers to foreign capital
- ✓ "Demographic dividend": a growing share of young, English-speaking, and
 highly trainable working population, providing an additional source of
 economic growth for the next two to three decades
- ✓ A huge consumer base of over 110 million people in a rapidly growing economy expected to reach upper-middle income status by 2025
- ✓ A competitive launching pad for the ASEAN market with a population of over 680 million people
- ✓ With the PH's recent inclusion in RCEP, the market is now integrated with 10 ASEAN economies and 5 major trading partners: Australia, China, Japan, South Korea, and New Zealand

Scan the QR Codes below to access the full version of the PDP 2023-2028 and the full list of the Build-Better-More IFPs.



Thank you!

(+632) 8631-3716 / 8631-3723 osec@neda.gov.ph



Sustaining Gains, Enabling Transformation: Infrastructure Development in the Philippine Socioeconomic Agenda

SECRETARY ARSENIO M. BALISACAN
National Economic and Development Authority

Dubai, UAE | September 12, 2023