



FY 2024 PRIORITY EXPENDITURES

Philippine Economic Briefing

San Francisco | November 2023





FY 2024 PROPOSED NATIONAL BUDGET

P5.768 T

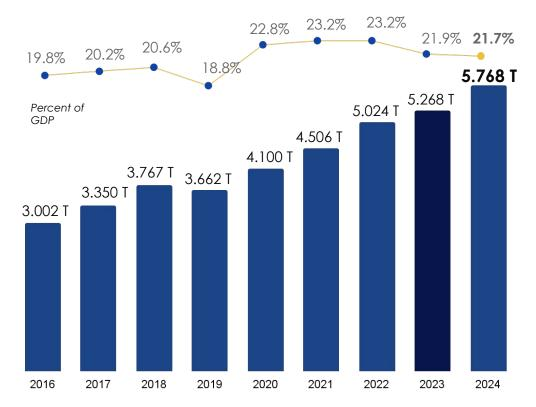
USD 94.7 billion

9.5% y-o-y growth

21.7% of GDP

*Note: PHP to USD Exchange Rate as of July 6, 2023: 1 PHP = 0.018 USD





SOCIAL SERVICES SECTOR



Revitalized Education

Quality Healthcare

Strengthened Social Protection

Php 983.1 B (USD 17.68 B)

Php 308.2 B (USD 5.54 B)

Php 612.3 B (USD 11.01 B)



Build-Better-More (BBM) Program
Php 1.42 T (USD 25.49 B)

6.6%
YEAR-ON-YEAR





PHYSICAL INFRASTRUCTURE



Roads Php 463.3 B(USD 8.3 B)



Flood control infrastructures Php 255.0 B (USD 4.6 B)

Right-of-Way Acquisition Php 37.9 B (USD 681.8 M)



Buildings Php 70.1 B (USD 1.3 B)

Railways Php 153.5 B (USD 2.8 B)



SOCIAL INFRASTRUCTURE



Irrigation systems Php 31.2 B(USD 560.6 M)



School buildings Php 40.6 B (USD 729.8 M)

Water supply systems Php 5.4 B (USD 97.6 M)







Power supply systems Php 3.6 B (USD 64.4 M)

Housing and community facilities Php 2.1 B (USD 38.1 M)




ICT projects

Php 38.75 B (USD 696.7 M)

60.6%
YEAR-ON-YEAR





Climate change adaptation and mitigation

Php 543.5 B (USD 9.77 B)

17.0% YEAR-ON-YEAR







National Tax Allotment

Php 871.4 B (USD 15.67 B)

Local Government Support Fund Php 16.6 B (USD 298.5 M)

Bangsamoro Autonomous Region in Muslim Mindanao

Php 80.6 B (USD 1.45 B)







KEY STRUCTURAL REFORMS

DIGITAL TRANSFORMATION

Progressive Budgeting for Better and Modernized (PBBM) Governance Bill







OPEN GOVERNMENT



EO 31 -Institutionalization of the Philippine Open Government Partnership (PH-OGP)



Amendments to the Government Procurement Reform Act (GPRA)







LAYING THE GROUNDWORK FOR A FUTURE-PROOF AND SUSTAINABLE ECONOMY

FY 2024 PRIORITY EXPENDITURES

Philippine Economic Briefing

San Francisco | November 2023

