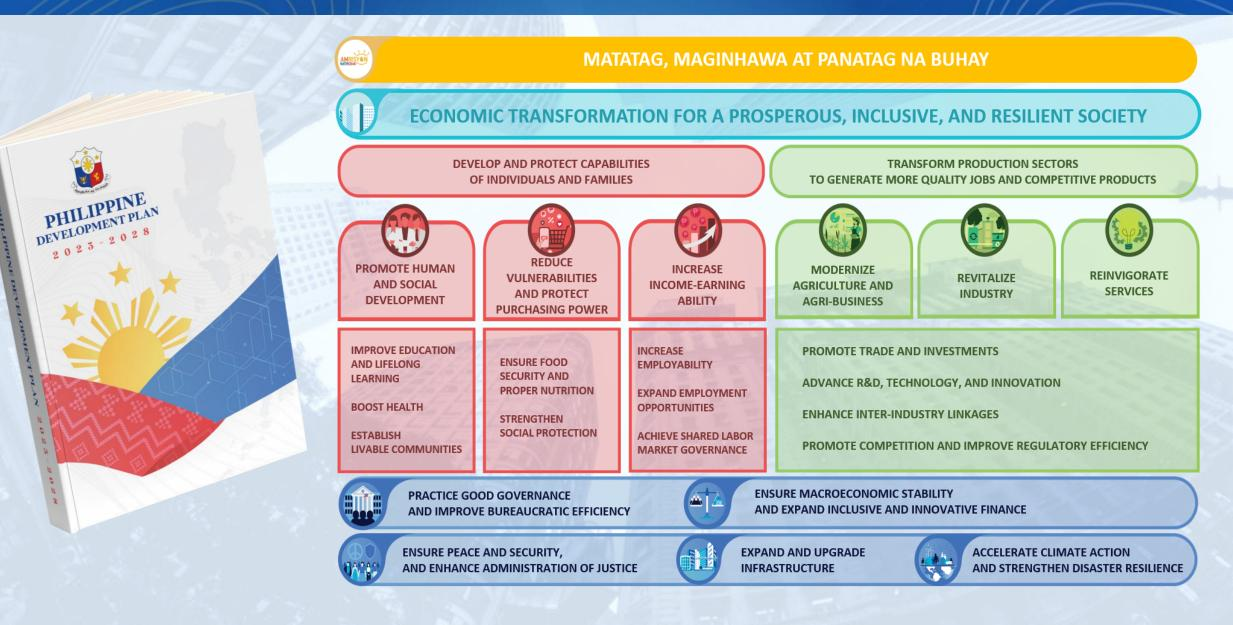


REPUBLIC OF THE PHILIPPINES NATIONAL ECONOMIC AND DEVELOPMENT AUTHORITY

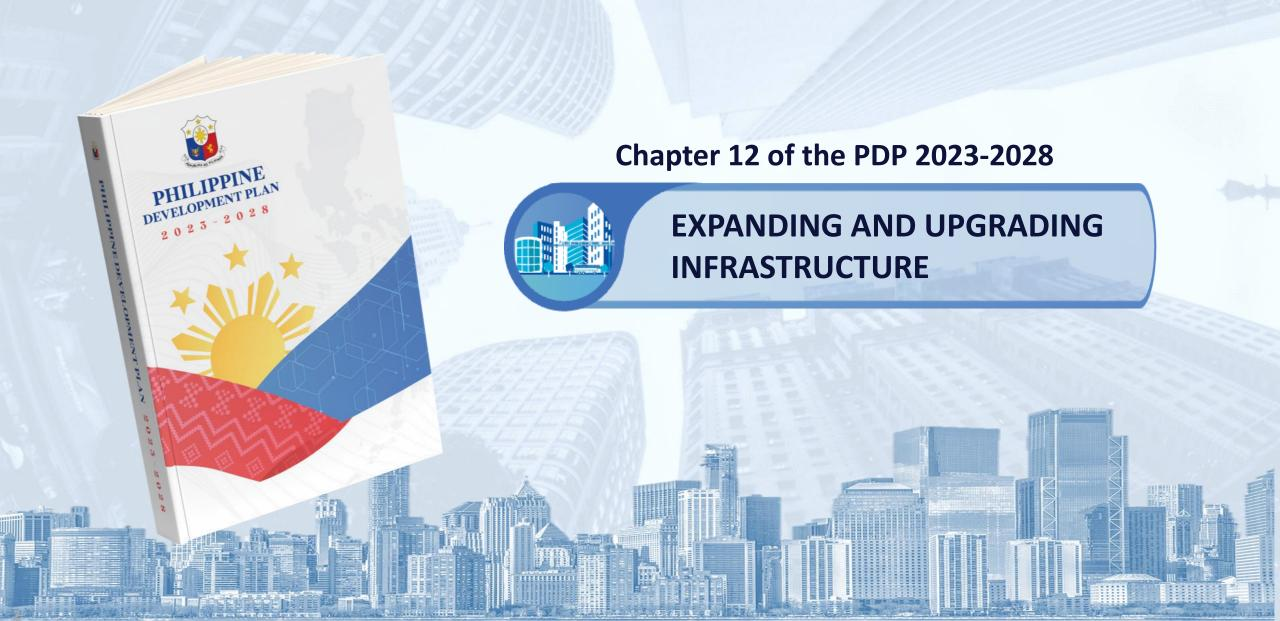
# INFRASTRUCTURE DEVELOPMENT AND INVESTMENT IN THE PHILIPPINE SOCIOECONOMIC AGENDA

### ARSENIO M. BALISACAN, PHD SECRETARY

Philippine Economic Briefing Singapore 15 June 2023 | 9:00 AM The Philippine Development Plan 2023-2028 provides the strategies and priorities aimed at sustaining the country's high-growth trajectory and making it more inclusive.



## The Plan focuses on strategies to boost the country's infrastructure drive.



The PH Government commits to sustain annual spending on infrastructure at 5% to 6% of GDP...

# Medium-Term Infrastructure Program

	2023	2024	2025	2026	2027	2028
Actual	Projections					
1,278.5	1,292.7	1,367.6	1,458.2	1,595.4	1,887.8	2,284.4
22.8	23.0	24.4	26.0	28.4	33.7	40.7
5.8	5.3	5.1	5.0	5.0	5.4	6.0
	1,278.5 22.8	1,278.5 1,292.7 22.8 23.0	1,278.5 1,292.7 1,367.6   22.8 23.0 24.4	1,278.5 1,292.7 1,367.6 1,458.2   22.8 23.0 24.4 26.0	1,278.5 1,292.7 1,367.6 1,458.2 1,595.4   22.8 23.0 24.4 26.0 28.4	1,278.5 1,292.7 1,367.6 1,458.2 1,595.4 1,887.8   22.8 23.0 24.4 26.0 28.4 33.7

184<sup>th</sup> DBCC Meeting (24 April 2023)

\*Subject to updating

PHP-USD Exchange Rate: PHP 56.1 to USD 1.00 (As of June 9, 2023)

## ...and builds on the reform momentum, deepening improvement in the country's investment regime.





Joining the **Regional Comprehensive Economic Partnership (RCEP)** 



**Retail Trade Liberalization Act** Amendments



Public Service Act (PSA) Amendments and Release of PSA IRR



**Foreign Investments Act** Amendments

**CREATE Law** 



Amendments to NEDA JV Guidelines



**BOT Law IRR** Amendments



**Renewable Energy Act IRR** Amendments



Infrastructure Flagship Projects (IFPs) under the Build-Better-More Program



Proposed amendments to **PPP Act** / **BOT Law** 

194 IFPs under the Marcos Administration's Build-Better-More Program will collectively amount to about PHP 8.3 T (about USD 148 B)

## **INFRASTRUCTURE FLAGSHIP PROJECTS (IFPs) BY SECTOR**

123 new projects have been added to the list of IFPs under the Marcos Administration

- 14 of which are for the Agriculture sector.

	NO. OF PROJECTS				
SECTOR	PREVIOUS ADMINISTRATION	CURRENT ADMINISTRATION	TOTAL		
Physical Connectivity	48	71	119	TOTAL NO. OF	
Water Resources	12	32	44	PROJECTS	
Agriculture	0	14	14	93 Ongoing and Approved	
Health	4	2	6	for implementation	
Digital Connectivity	4	1	5	9 For government approval	
Power and Energy	1	ο	1	C Ongoing project	
Other Infrastructure	2	3	5	<b>DZ</b> preparation	
Total No. of Projects	71	123	194	40 For pre-project preparation	

\*During the previous administration, projects under Agriculture were not considered as IFPs. PHP-USD Exchange Rate: PHP 56.1 to USD 1.00 (As of June 9, 2023)

6

## These 194 IFPs are financed through diverse funding sources:

# **IFPs BY FUNDING SOURCE**

Fund Source	Project Count	Percent Share by Count (in %)	Indicative Cost (in USD B)	Percent Share by Cost (in %)
ODA	82	42.27	82.75	55.92
GAA*	64	32.99	15.16	10.25
РРР	37	19.07	44.77	30.25
PPP/STOA**	5	2.58	1.87	1.27
PPP/PTMRF***	2	1.03	0.13	0.09
TBD	2	1.03	0.43	0.29
ODA/PPP	1	0.52	1.16	0.79
GAA/PPP	1	0.52	1.70	1.17
Grand Total	194	100.00	147.97	100.00

\*GAA: General Appropriations Act

\*\*STOA: Supplemental Toll Operation Agreement

\*\*\*PTMRF: Port Terminal Management Regulatory Framework

PHP-USD Exchange Rate: PHP 56.1 to USD 1.00 (As of June 9, 2023)

## Public-Private Partnerships (PPPs) are promoted to finance these IFPs and other high-impact projects.

# 220 着

AWARDED PROJECTS as of April 30, 2023

#### Total Estimate Project Cost: PHP 2,580 Billion (USD 46 Billion)

Level	No.	PHP (Bn)	USD (Bn)
National	88	2,156	38.4
Local	132	424	7.6

PHP-USD Exchange Rate: PHP 56.1 to USD 1.00 (As of June 9, 2023)



**PROJECTS IN THE PIPELINE** as of April 30, 2023

### Total Estimate Project Cost: PHP 2,249 Billion\* (USD 40 Billion)

Level	No.	PHP (Bn)	USD (Bn)
National	79	2,140	38.1
Local	19	108	1.9

\*Total estimate project cost **does not include** projects undergoing studies and with costs that are yet to be finalized

### Projects in the Pipeline (By Sector) as of April 30, 2023


Sector	Total
Transport	51
Road	15
Property Development	9
Health	6
Water and Sanitation	5
Information and Communications Technology	5
Solid Waste Management	4
Energy	2
Tourism	1
Total	98

# What's in it for investors and businesses?

- A huge consumer base of over 110 million people in a rapidly growing economy expected to reach upper-middle income status by 2024-2025
- A competitive launching pad for the ASEAN market with a population of over 680 million people;
- With the PH's recent inclusion in RCEP, the market is now integrated with 10 ASEAN economies and 5 major trading partners: Australia, China, Japan, South Korea, and New Zealand
- "Demographic dividend": a growing and young working population (relative to population in the "dependent" ages), fueling additional sources of economic growth for the next two to three decades

# The PH is more open to business now than ever before.

### INFRASTRUCTURE



### **GROWTH DRIVERS**





Scan the QR Codes below to access the full version of the PDP 2023-2028 and the Build-Better-More Infrastructure Flagship Projects.



# Thank you!

(+632) 8631-3716 / 8631-3723 osec@neda.gov.ph